

ExaFLOW – Towards Exascale in High-Order Computational Fluid Dynamics

Philipp Schlatter, KTH Mechanics, Royal Institute of Technology, Stockholm, Sweden







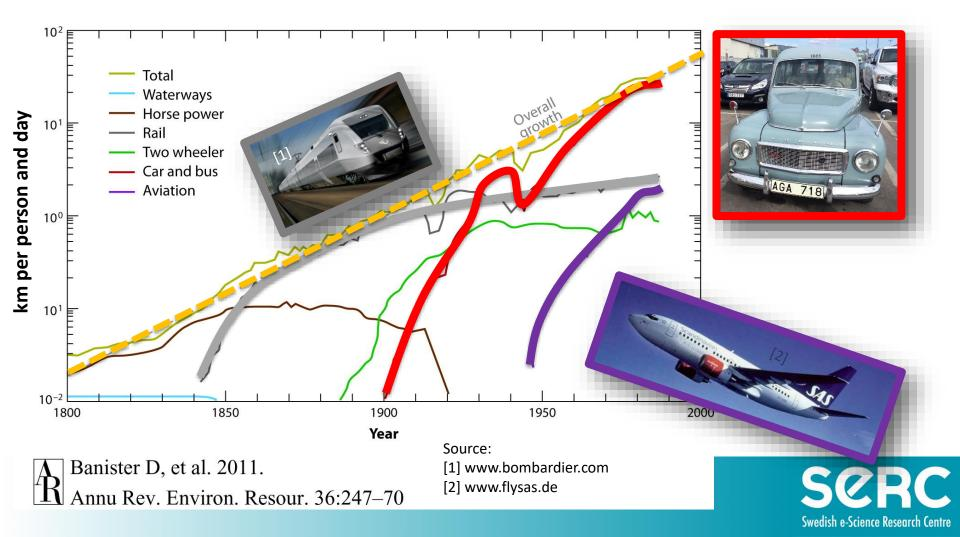


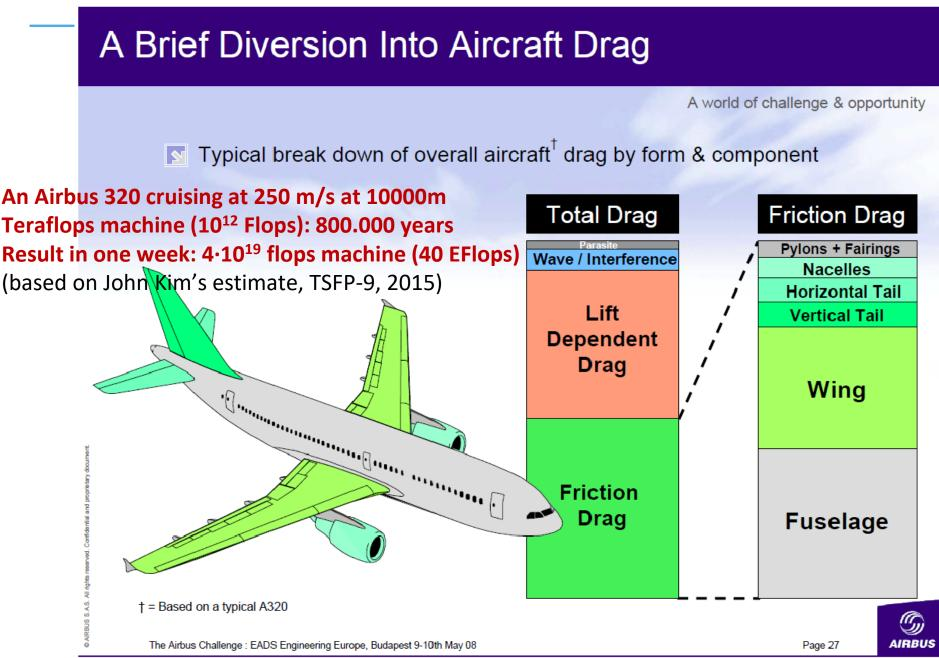


→ Address current algorithmic bottlenecks for exascale to enable the use of accurate CFD codes for problems of practical engineering interest

Why CFD?

Skin friction/drag reduction is the key for economically and ecologically more efficient transport





APS-DFD Gallery of Fluid Motion 2015

Entry #: V0078 APS Gallery of Fluid Motion 2015

Turbulent flow around a wing profile, a direct numerical simulation

Mohammad Hosseini, Ricardo Vinuesa, Ardeshir Hanifi Dan Henningson, and Philipp Schlatter

> Linné FLOW Centre and Swedish e-Science Research Centre (SeRC) KTH Mechanics, Stockholm, Sweden

https://www.youtube.com/watch?v=hz7UjN_vYuw





Data from Mira (2013), million core hours

- Engineering/CFD 525 19%
- Subsurface flow & reactive transport
 80
 3%
- Combustion
 100
 49
- Climate 280
- Astrophysics
- Supernovae

 100
 4%

 280
 10%

 28
 1%

 105
 4%

1118 40%

(fraction of Navier-Stokes based simulation on current supercomputers)



The main goal of the project is to address current algorithmic bottlenecks to enable the use of accurate CFD codes for problems of practical engineering interest. The focus will be on different simulation aspects including:

- Accurate **error control** and **adaptive mesh refinement** in complex computational domains
- **Solver efficiency** via mixed discontinuous and continuous Galerkin methods and appropriate optimized preconditioners
- Heterogenous modeling to allow for different solution algorithms in different zones of a domain
- Strategies to ensure **fault tolerance** and resilience
- Parallel **input/output** for extreme data, employing novel data reduction algorithms (feature-based in-situ analysis)
- Energy awareness of high-order methods
- Academic and industrial uses cases to drive development

ExaFLOW Partners

- KTH Stockholm, PDC and Mechanics (Coordinator, SWEDEN)
- Imperial College, London, Aeronautics (UK)
- University of Southampton, Aerodynamics (UK)
- University of Edinburgh, EPCC (UK)
- University of Stuttgart, HLRS and Aerodynamics (GERMANY)
- EPF Lausanne, Mathematics (SWITZERLAND)
- McLaren Racing (UK)
- Automotive Simulation Center Stuttgart (GERMANY)



Imperial College London



Universität Stuttgart





McLaren

Automotive Simulation Center

ExaFLOW

ROYAL INSTITUTE OF TECHNOLOGY



Stuttgart

Regular Meetings

0

0

8

IRELLI

/3

0

0

0

Г

крид

NSODYN

(8550)

Mobil



CHÁNDON

HICHARD MILLE





China State




HONDA

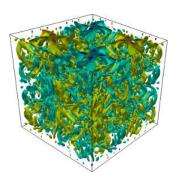
ExaFLOW Overview

The algorithms developed by the project are prototyped in open-source high-order CFD codes

- Nek5000
 - Spectral element
 - Fortran 77 + C
 - Hexahedra or Quadrilateral elements
- Nektar++
 - Spectral/HP element
 - C++
 - Various elements (mixed)
- OpenSBLI
 - Finite difference
 - Python
 - Structured Multi-block











- Ideally: we want really fast single-core nodes with lots of memory bandwidth
- Instead, we get lots of FLOPS using many cores per node, lower clock speed

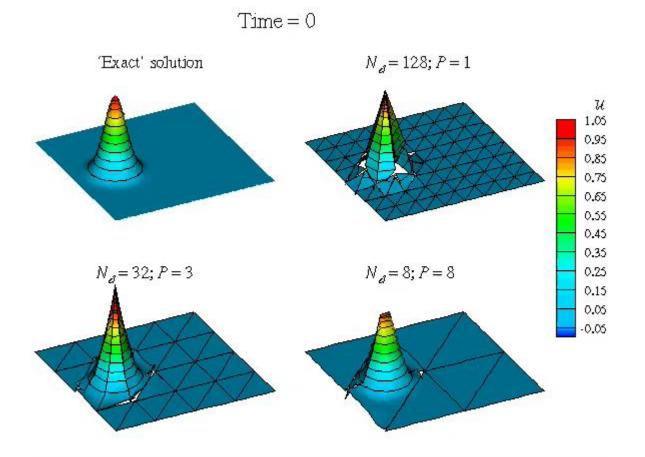
Main problem (asides from communication):

- Complicated memory hierarchies
- Very limited memory bandwidth

Therefore need algorithms with **high arithmetic intensities** that can actually use FLOPS available

Exa FLOW

• Higher p (vs h) means more work per core:



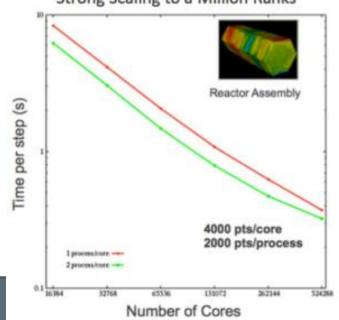
From David Moxey, Univ. Exeter

SEM (and Nek5000)



- High-order accuracy at low cost
 - rapid (exponential) convergence in space
 - Low numerical viscosity
- Highly scalable
 - Fast scalable coarse-grid solvers (AMG, XX^T)
 - Scales up to 1,000,000 processes on BGQ
- "Issues"
 - Meshing potentially difficult
 - Absence of numerical viscosity, some type of stabilization is generally required (filtering)

- D.O.5 Vali appeart titli e heedeints vality haorder gebydni hater ar deter Nen 2s
- **E263288 EOUPSION ALEFT BALSQUM**ira;
- Eohticality bratherefificiterroye 016)
- Iterativeprotverse in polyelocal work
 with deose operators, followed by
 data exchanges to update interface



Strong Scaling to a Million Ranks

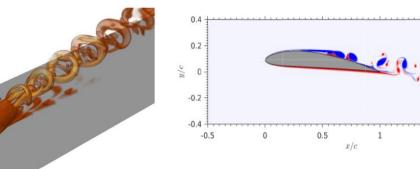
Can we go to exa-scale with SEM?

- Number of grid points N per processor important, local work has to outweigh cost for communication
- For Nek5000 on BG/P: (*N*/*P*) ~ 1000 10,000 sufficient
- \rightarrow ~10¹² = minimum number of points to scale to $P = 10^8$
- We must increase problem size for efficient usage of exa-scale, no problem for higher Reynolds numbers
- More work per grid point advantage
 - HOM (Higher Order Methods) such as SEM
 - Multi-physics (magneto-hydrodynamics, combustion, heat transfer)
 - Accelerators (GPU) require more points per processor
- Major bottleneck: (global) pressure calculation!




ExaFLOW Overview

- Five computationally-demanding use cases:
 - NACA4412 (compressible) Soton
 - NACA4412 (incompressible) KTH
 - Jet in crossflow KTH/Stuttgart
 - Automotive use case Opel/ASCS
 - Front wing Imperial/McLaren
- Baseline performance
- Feedback to algorithm development



1.5



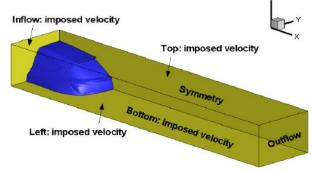



Figure 6: Computational domain of submodel and its boundary conditions.



ExaFLOW 🥤 SIAM AM17

-0.019 -0.038 -0.056



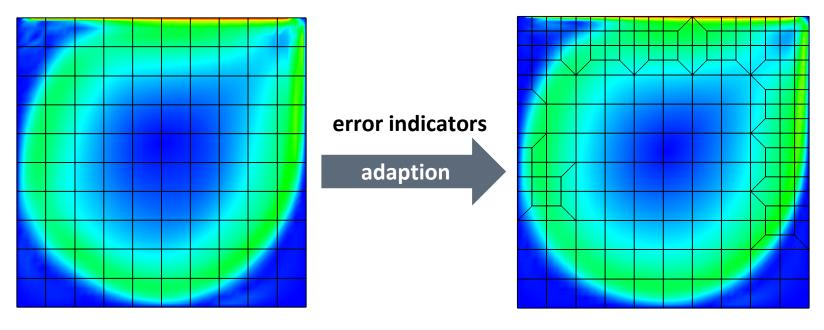


The main goal of the project is to address current algorithmic bottlenecks to enable the use of accurate CFD codes for problems of practical engineering interest. The focus will be on different simulation aspects including:

- Accurate **error control** and **adaptive mesh refinement** in complex computational domains
- **Solver efficiency** via mixed discontinuous and continuous Galerkin methods and appropriate optimized preconditioners
- Heterogenous modeling to allow for different solution algorithms in different zones of a domain
- Strategies to ensure **fault tolerance** and resilience
- Parallel **input/output** for extreme data, employing novel data reduction algorithms (feature-based in-situ analysis)
- Energy awareness of high-order methods
- Academic and industrial uses cases to drive development

Mesh Quality and Mesh Adaptivity to resolve regions of the flow without *a priori* knowledge of physics

 Adaption in terms of h (element size), p (polynomial order) and r (moving mesh)



original mesh

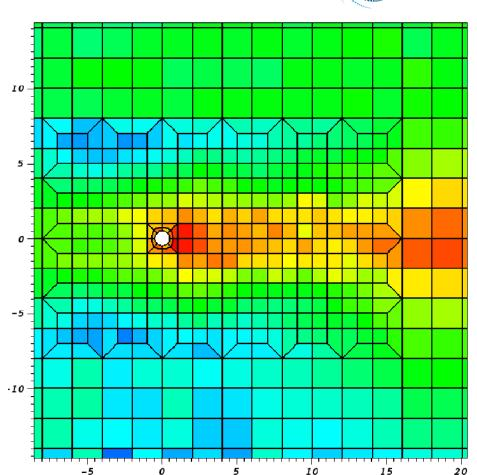
Example: lid-driven cavity flow

h-refined (conformal) mesh

ExaFLOW

Error indicators (KTH / Nek5000)

- Classical problem: vortex shedding behind a cylinder
- High-order polynomial inside each element
- Colours indicate error levels from low (blue/green) to high (yellow/red)
- Error indicator able to detect local regions of inaccuracy, particularly in the wake of the flow
- Can then use this error distribution to drive adaption

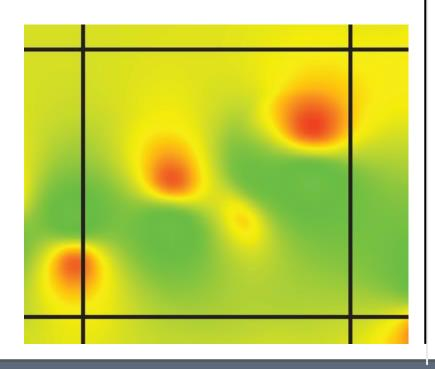




ExaFLOW

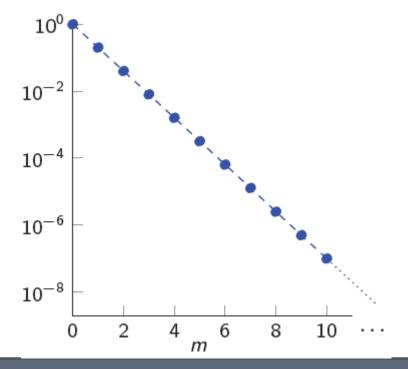
Spatial domain

$$u(x) \coloneqq \sum_{m=0}^{\infty} \hat{u}_m p_m(x)$$

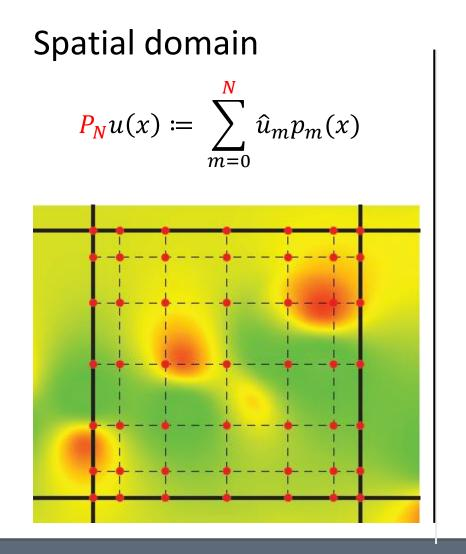


Spectral domain

$$\hat{u}_m \coloneqq \frac{1}{\gamma_m} \int_{-1}^1 w(x) u(x) p_m(x) dx$$







Spectral domain

$$\hat{u}_{m} \coloneqq \frac{1}{\gamma_{m}} \int_{-1}^{1} w(x) u(x) p_{m}(x) dx$$

$$10^{0} \int_{10^{-2}}^{10^{-4}} \int_{10^{-6}}^{1} \frac{1}{\gamma_{m}} \int_{-1}^{1} w(x) u(x) p_{m}(x) dx$$

$$10^{0} \int_{10^{-8}}^{1} \frac{1}{\gamma_{m}} \int_{-1}^{1} \frac{1}{\gamma_{m}} \frac{1}{\gamma_{m}} \int_{-1}^{1} \frac{1}{\gamma_{m}} \frac$$

т

Assumed exponential decay

 $\hat{u}_m \sim c \ e^{-\sigma m}$ Interpolation for m = 0, ..., N.

Best fit for c and σ .

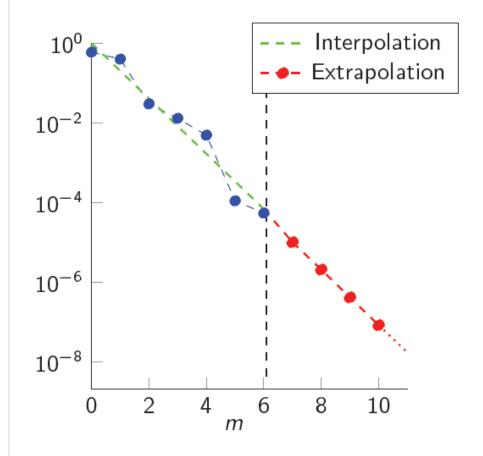
Extrapolation for m =

 $N+1,\ldots,\infty$.

Integral under the « tail »

$$\epsilon_t = \left(\sum_{m=N+1}^{\infty} \frac{\hat{u}_m^2}{\frac{2m+1}{2}}\right)^{1/2}$$
$$\approx \left(\int_{N+1}^{\infty} \frac{c^2 e^{-2\sigma m}}{\frac{2m+1}{2}} dm\right)^{1/2}$$





True spectral coefficients

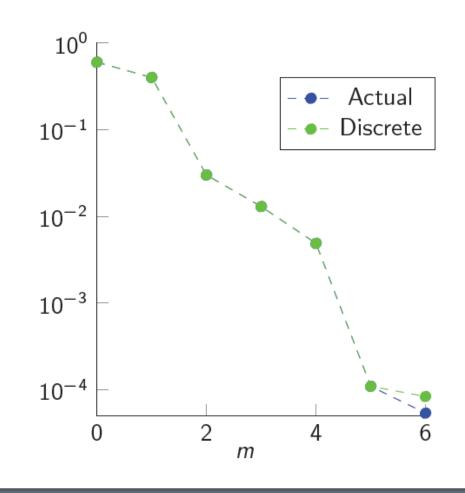
 $\hat{u}_m = \frac{1}{\gamma_m} \int_{-1}^{1} w(x) u(x) p_m(x) dx$

Discrete spectral coefficients

$$\tilde{u}_m = \frac{1}{\gamma_m} \sum_{i=0}^N \rho_i u(\xi_i) p_m(\xi_i)$$

Estimated quadrature error

$$\epsilon_q = \left(\sum_{m=0}^N \frac{(\hat{u}_m - \tilde{u}_m)^2}{\frac{2m+1}{2}}\right)^{1/2}$$
$$\approx \left(\frac{\tilde{u}_N^2}{\frac{2N+1}{2}}\right)^{1/2}$$





ExaFLOW

Adjoint based goal driven adaptivity



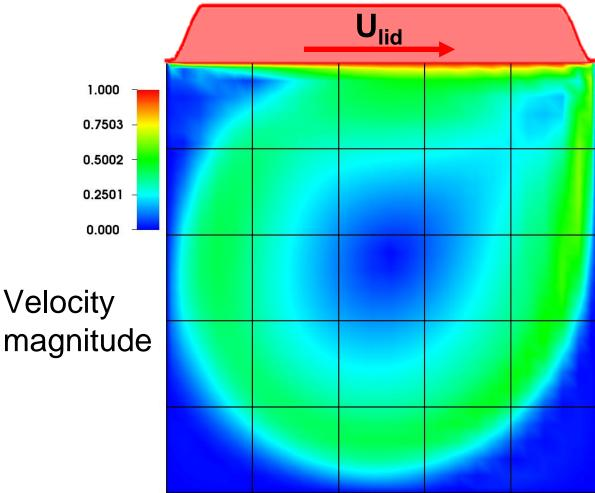


$$|\mathcal{M}(\hat{u}) - \mathcal{M}(\hat{U})| \leq \sum_{n=1}^{N} \left[\int_{I_n} \sum_{K \in \mathcal{T}_n} |R_1(\hat{U})|_{K} \cdot \omega_1 \, dt + \int_{I_n} \sum_{K \in \mathcal{T}_n} |R_2(U)|_{K} \, \omega_2 \, dt \right]$$
$$R_1(\hat{U}) = \dot{U} + (U \cdot \nabla)U + \nabla P - \nu \Delta U - f$$
$$R_2(U) = \nabla \cdot U$$

Hoffman et al., FeNICS

Exa FLOW



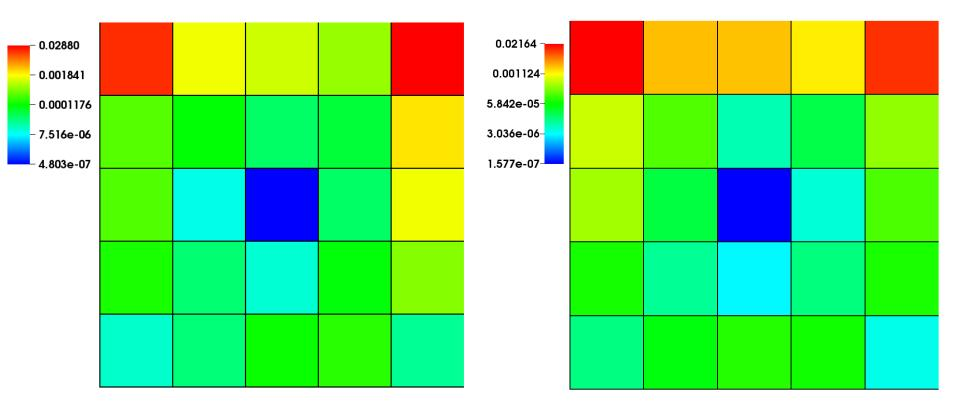


Quantity of interest: **Drag on the lid**



Spectral err. ind.

Adjoint err. est.

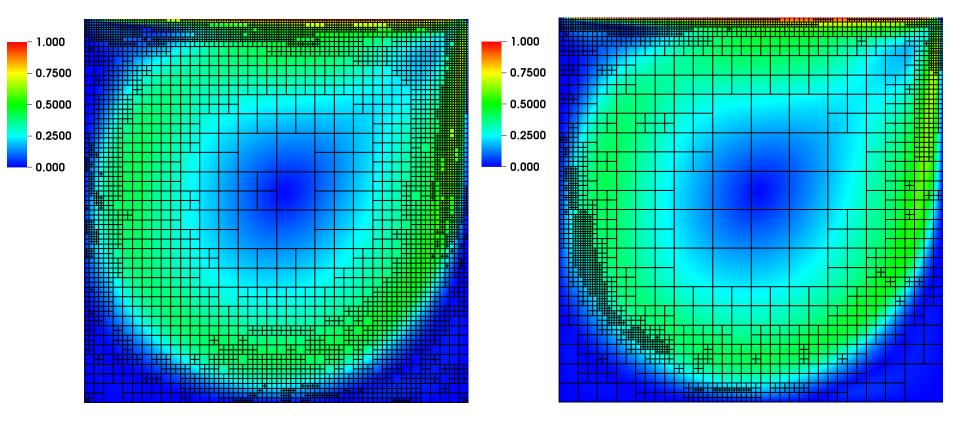


Final meshes



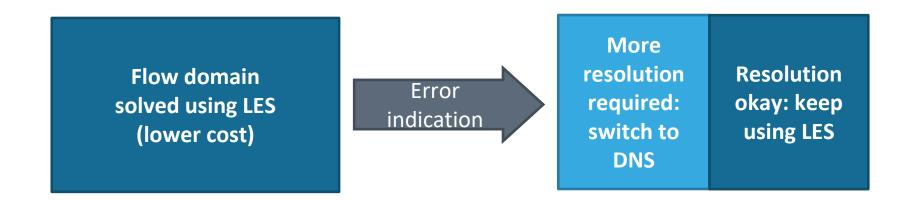
Spectral err. ind.

Adjoint err. est.



ExaFLOW 🥇 SIAM AM17

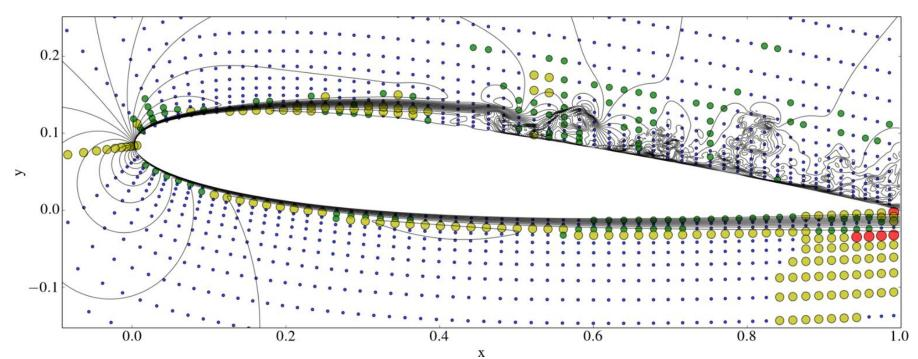
• Heterogeneous modelling will allow efficient use of the heterogeneous resources expected in an exascale machine by modelling regions of the flow with different models



• Most work to date has focused on error control aspect

ExaFLOW

Heterogeneous modelling & error control



ExaFLOW

• Uniform flow away from the aerofoil is well-resolved. High error severity along the boundary layers either side of the aerofoil. Also near the trailing edge where eddy shedding occurs.

Combine the advantages of CG and HDG:

- Each node uses CG on the interior (efficient)
- Inter-node coupling through HDG (good comms)
- Using spectral element method, with a polynomial order p inside each element

Data compression techniques will widen the **I/O bottleneck** that lies between the amount of data that can be produced/stored

Exa FLOW

Original Contours of λ_2 -criterion

Compressed Compression ratio 17:1

325

3.5 3

2.5 2 1.5

0.5

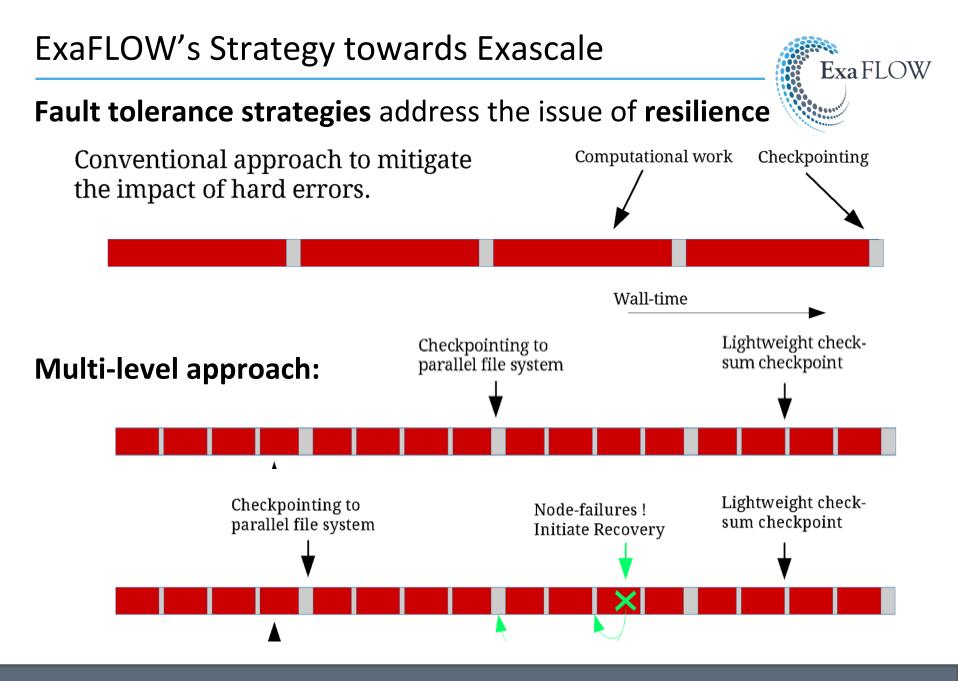
300

275

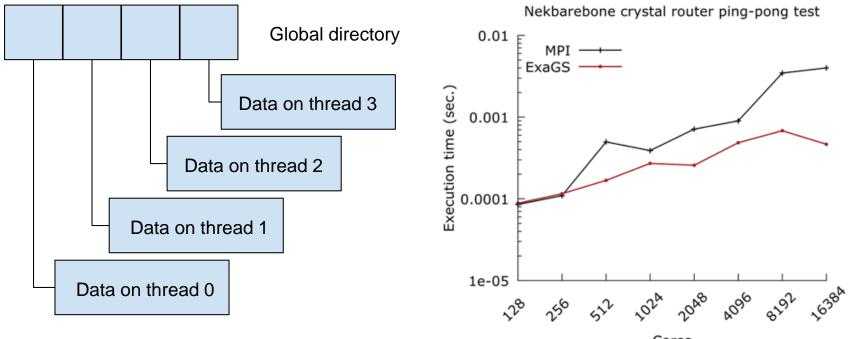
250

225

200



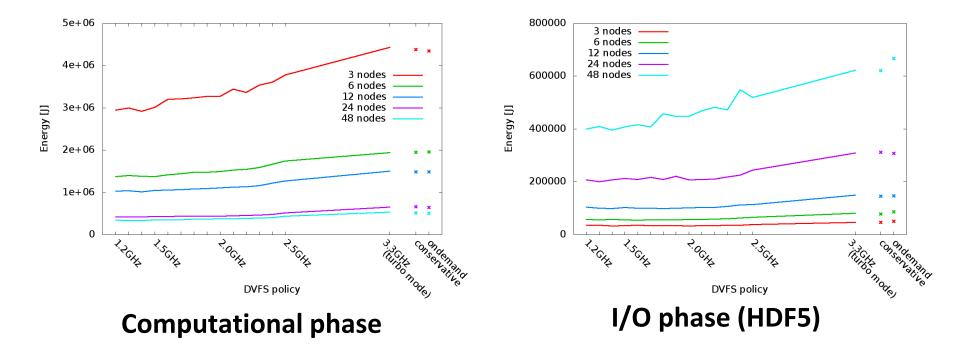
• Efficient implementations (including right choice of programming model) are needed on exascale systems



Cores

ExaFLOW

 Understanding energy consumption will be essential for such large machines



ExaFLOW



• AMG

 Investigate different strategies for AMG setup, and usability for Nek5000 and Nektar++

• ExaGS

 Develop a new low-latency gather-scatter library for Nek5000 and Nektar++, investigating different programming models & techniques

• ExaArch

Feasibility study and technology watch on exascale architectures (e.g. accelerators) and their impact on the ExaFLOW project

Performance comparison Nek5000 – Nektar++

 Study on the performance characteristics of Nek5000 and Nektar++, in particular communication patterns, preconditioners



- Fluid mechanics is a **prime example** for exascale
- ExaFLOW will address some of the issues when it comes to practical applications
 - error control and adaptive meshing for larger and more complex simulation domains; capable of dynamic remeshing if necessary.
 - Solver efficiency, numerical methods and modelling
 - Heterogeneous modelling
 - Resilience & fault tolerance
 - data handling & compression.
- Open-source development enhancing community codes (Nek5000, Nektar++, OpenSBLI)



http://exaflow-project.eu